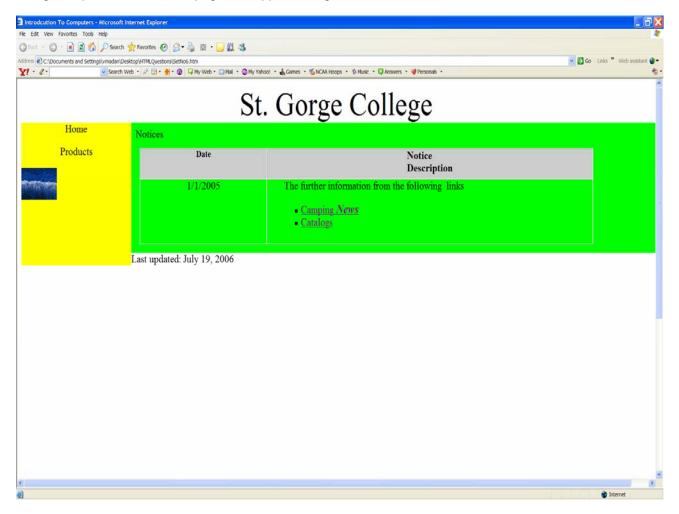


Time 30 Minutes Max.
Marks - 10

Q #1: HTML

Using Notepad, Create a web page that appears as given below:



- 1. The default font ,its size and font color of the web page should be Arial Black, 10 and Green respectively.
- 2. Any hyperlink within the page should appear in red color and once that has been clicked should be turned to yellow.
- 3. The web page should be named in such a manner that if only the directory/folder in which the page is saved is given, the file opens.
- 4. Camping News and Catalogs are hyperlinks. Home takes you to this page itself. Camping News takes you to yahoo site and catalogs fetch you a file named catalogs.doc on the Desktop of the local system. Color of Camping link is red while that of Catalogs is blue.
- 5. At any place where an image is being used, you can use any clipart or image existing in your system. In case the image resource is not available it should show "Yosemite". Image is clickable and points to photographs directory on something.com.

- 6. The internal name of the list should be OS.
- 7. Specify in the html code the roll number of the author.8. Any format effect that has not been explained explicitly should be imitated as is appearing.



Time 30 Minutes Max.
Marks - 10

Q #1: HTML

Using Notepad, Create a web page that appears as given below:



- 1. The default font, its size and font color of the web page should be Arial Black, 10 and Green respectively.
- 2. Any hyperlink within the page should appear in red color and once that has been clicked should be turned to yellow.
- 3. The web page should be named in such a manner that if only the directory/folder in which the page is saved is given, the file opens.
- 4. Home, Shopping and Products are hyperlinks. Home takes you to this page itself. Shopping takes you to shopping.com and products takes you to products.html (create hyperlink by making the a relative address)

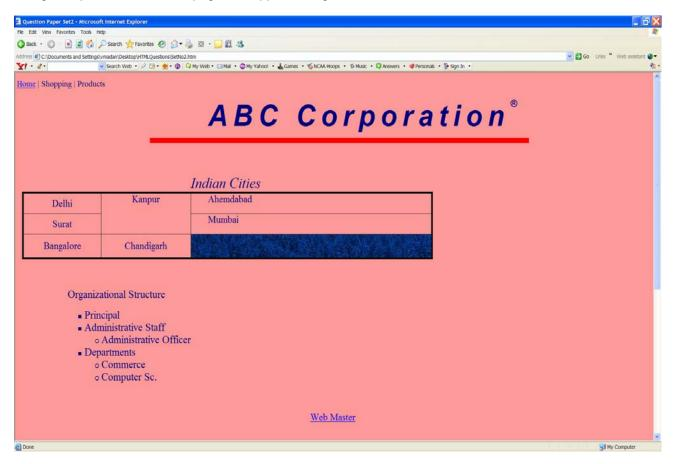
- 5. At any place where an image is being used, you can use any clipart or image existing in your system. In case the image resource is not available it should show "Yosemite"
- 6. The area for Today's New should take 15% of the size of the entire window in the horizontal direction. The font size used should be of 14 point. Font type can be chosen by the student.
- 7. Suppress the shading where ever appropriate
- 8. Contact Us is a link and should take you to <u>a@b.c</u> with a pre created subject "ABB Customer Support"
- 9. The text line of the news should keep running from left to right.



Time 30 Minutes Max.
Marks - 10

Q #1: HTML

Using Notepad, Create a web page that appears as given below:



- 1. The default font, its size and font color of the web page should be Arial Black, 10 and Green respectively.
- 2. Any hyperlink within the page should appear in red color and once that has been clicked should be turned to yellow.
- 3. The web page should be named in such a manner that if only the directory/folder in which the page is saved is given, the file opens.
- 4. Home, Shopping and Products are hyperlinks. Home takes you to this page itself. Shopping takes you to shopping.com and products takes you to products.html (create hyperlink by making the a relative address)
- 5. At any place where an image is being used, you can use any clipart or image existing in your system. In case the image resource is not available it should show "Yosemite"
- 6. The internal name of the list should be OS.

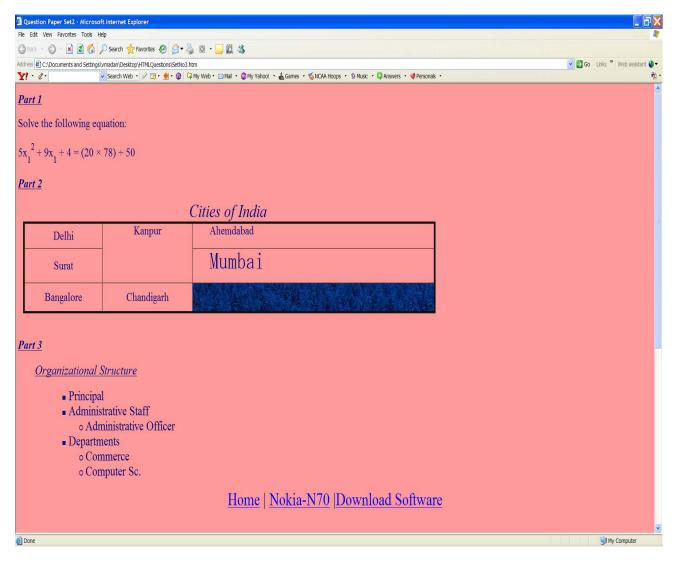
- 7. Contact Us is a link and should take you to $\underline{d@e.f}$ with a pre created subject "Customer Query"
- 8. Add a line in the html that writes "Details" in side the html code but is not shown when seen viewed by the browser.
- 9. Any format effect that has not been explained explicitly should be imitated as is appearing.



Time 30 Minutes Max.
Marks - 10

Q #1: HTML

Using Notepad, Create a web page that appears as given below:



- 1. The default font, its size and font color of the web page should be Arial Black, 10 and Green respectively.
- 2. Any hyperlink within the page should appear in red color and once that has been clicked should be turned to yellow.
- 3. The web page should be named as ExamSet3<followed by your roll number>
- 4. Home, Nokia-N70 and Download Software are hyperlinks. Home takes you to this page itself. Products takes you to the Nokia bookmark on the products.html and Download Software should allow a user to do a ftp download of a resource named db2.zip

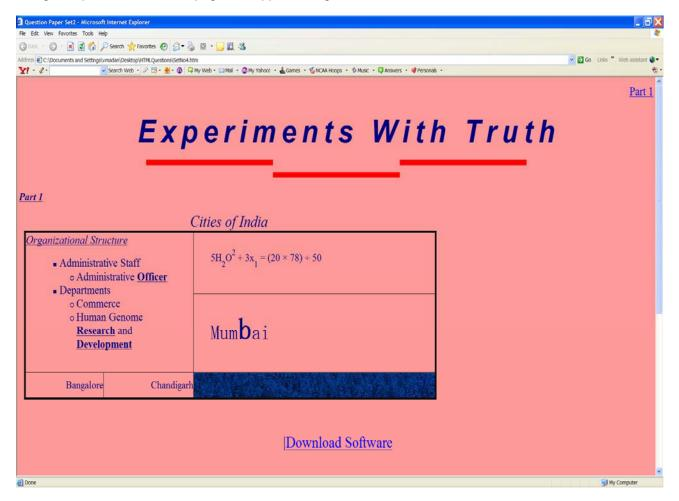
- 5. At any place where an image is being used, you can use any clipart or image existing in your system. In case the image resource is not available it should show "Yosemite"
- 6. The internal name of the list should be OS.
- 7. Add a line in the html that writes "Details" in side the html code but is not shown when seen viewed by the browser.
- 9. Any format effect that has not been explained explicitly should be imitated as is appearing.
- 10. Mumbai should appear as if this has been typed on the page.



Time 30 Minutes Max.
Marks - 10

Q #1: HTML

Using Notepad, Create a web page that appears as given below:



- 1. The default font ,its size and font color of the web page should be Arial Black, 10 and Green respectively.
- 2. Any hyperlink within the page should appear in red color and once that has been clicked should be turned to yellow.
- 3. The web page should be named as ExamSet4<followed by your roll number>
- 4. Part 1 and Download Software are hyperlinks. Part 1 take you to the Part 1 and Part 2 section of the page respectively. Download Software should allow a user to do a ftp download of a resource named db2.zip
- 5. At any place where an image is being used, you can use any clipart or image existing in your system. In case the image resource is not available it should show "Yosemite"
- 6. The internal name of the table should be OS.

- 7. Add a line in the html code that can store the university roll number of you. 9. Any format effect that has not been explained explicitly should be imitated as is appearing.
- 10. Mumbai should appear as if this has been typed on the page.



Time 30 Minutes Max.
Marks - 10

Q #1: HTML

Using Notepad, Create a web page that appears as given below:



- 1. The default font ,its size and font color of the web page should be Arial Black, 10 and Green respectively.
- 2. Any hyperlink within the page should appear in red color and once that has been clicked should be turned to yellow.
- 3. The web page should be named as ExamSet5<followed by your roll number>
- 4. Home and Download Software are hyperlinks. Home takes you to this page itself. Download Software should allow a user to do a ftp download of a resource named db2.zip

- 5. At any place where an image is being used, you can use any clipart or image existing in your system. In case the image resource is not available it should show "Computer Center"
- 6. The internal name of the list should be TOC
- 7. The picture should be linked to the CC book mark on the departments.html resource.
- 9. Any format effect that has not been explained explicitly should be imitated as is appearing.
- 10. Mumbai should appear as if this has been typed on the page.

Set-1 Roll No.....

FINAL EXAMINATION 2006-2007 BCH II Year Paper- 14(a)

PART C - Designing Web Page using a Tool

Time: 30 Minutes Max. 10 Marks:

Attempt the following question.

Generate a Web Page with the following requirements:-

Title: - write your Roll No. and Name

Use one of the H1to H6 Tag for the word E-commerce at the top of the web page and center align it,

Use Font face as Comic Sans MS and Font color as RED,

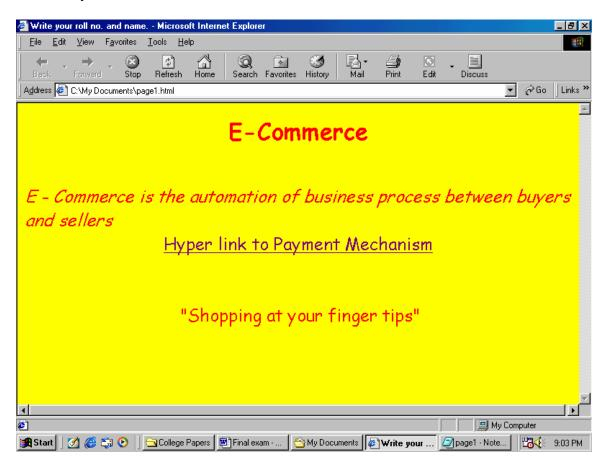
Use Background color as Yellow,

Write the definition of E-commerce in Italics,

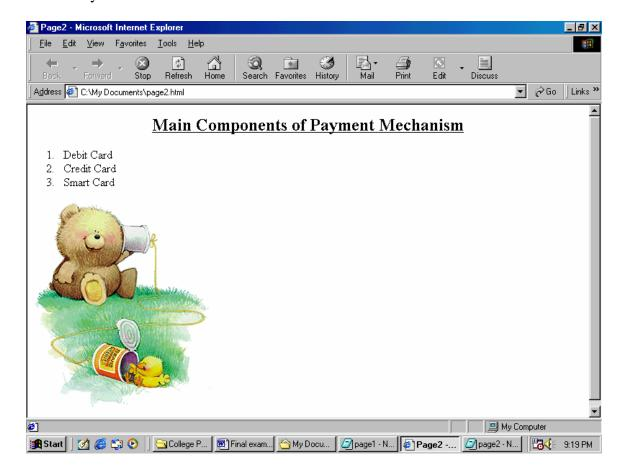
Use relevant font size,

Create a hyper link on the word Payment Mechanism to move to another page titled Main Components of Payment Mechanism,

The Phrase "Shopping at your finger tips" must scroll on the screen from right to left, Save it in your folder.



Center Align the Heading-Main Components of Payment Mechanism, Create an Ordered List for Debit Card, Credit Card and Smart Card, Insert a Picture of your choice at the end of ordered list, Save it in your folder.



Set-2 Roll No.....

FINAL EXAMINATION 2006-2007 BCH II Year Paper- 14(a) PART C – Designing Web Page using a Tool

Time: 30 Minutes Max. 10 Marks:

Attempt the following question.

Generate a Web Page with the following requirements:-

Title: - write your Roll No. and Name

Use one of the H1 to H6 Tag for the word Advantages of E-commerce at the top of the web page and center align it,

Use Font face as Comic Sans MS and Font color as BLUE,

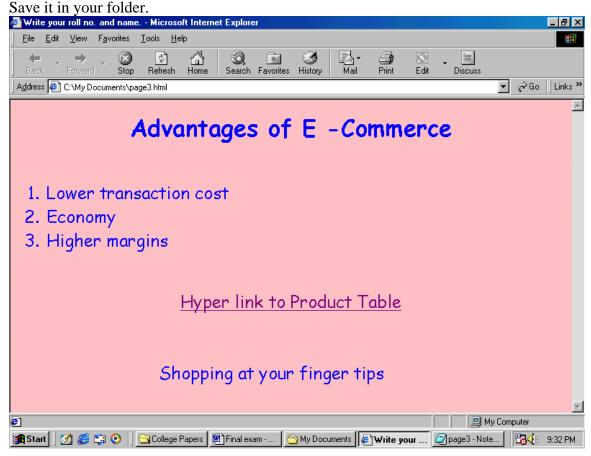
Use Background color as Pink,

Write advantages in an ordered form,

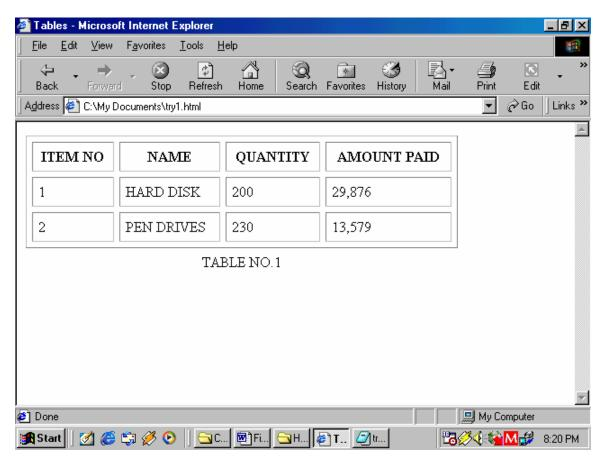
Use relevant font size,

Create a hyper link on the word Product Table to move to another page,

The Phrase "Shopping at your finger tips" must Scroll on the screen from right to left,



Generate the following table in the hyper linked page. Save it in your folder



Set-3 Roll No.....

FINAL EXAMINATION 2006-2007 BCH II Year Paper- 14(a) PART C – Designing Web Page using a Tool

Time: 30 Minutes Max. 10 Marks:

Attempt the following question.

Generate a Web Page with the following requirements:-

Title: - Write your Roll No. and Name

Use H1-H6 Tag for the word E-Commerce at the top of the web page and center align it, Use Font face as Comic Sans MS and Font color as RED,

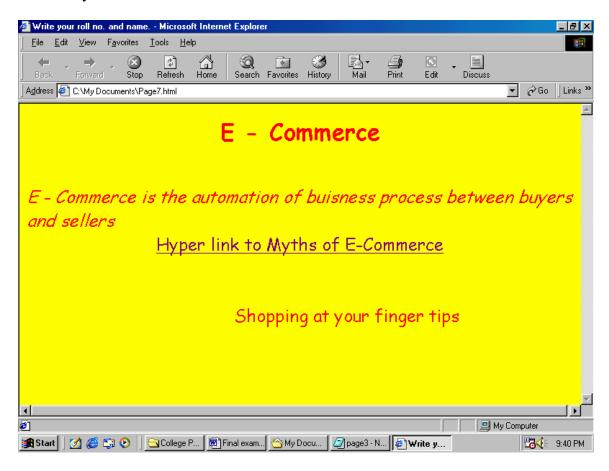
Use Background color as Yellow,

Write the definition of E-Commerce in italics,

Use relevant font size,

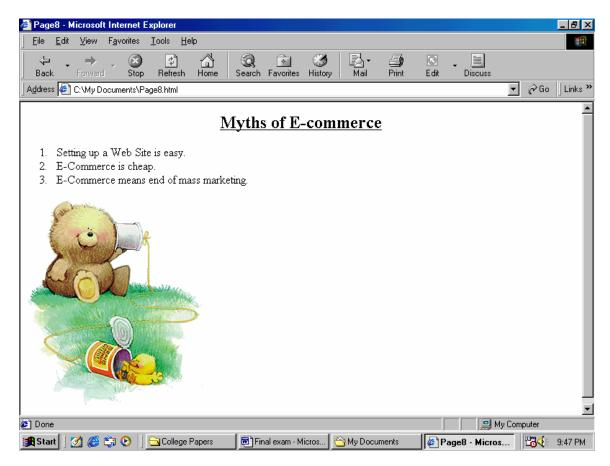
Create a hyper link on the word Myths of E-Commerce,

The Phrase "Shopping at your finger tips" must Scroll on the screen from right to left, Save it in your folder.



In the hyper linked page, center align and underline the heading "Myths of E-Commerce",

Write the myths given below in an ordered form, Insert a picture of your choice below the text, Save it in your folder.



Set-4 Roll No.....

FINAL EXAMINATION 2006-2007 BCH II Year Paper- 14(a) PT.C. Designing Web Page using a Tea

PART C - Designing Web Page using a Tool

Time: 30 Minutes Max. 10 Marks:

Attempt the following question.

Generate a Web Page with the following requirements:-

Title: - Write your Roll No. and Name

Use H1-H6 Tag for the word Shopping Cart at the top of the web page and center align it, Use Font face as Comic Sans MS and Font color as BLUE,

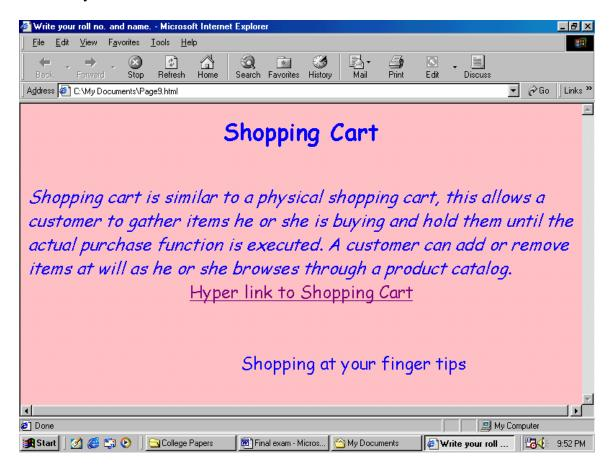
Use Background color as Pink,

Write the definition of Shopping Cart in italics,

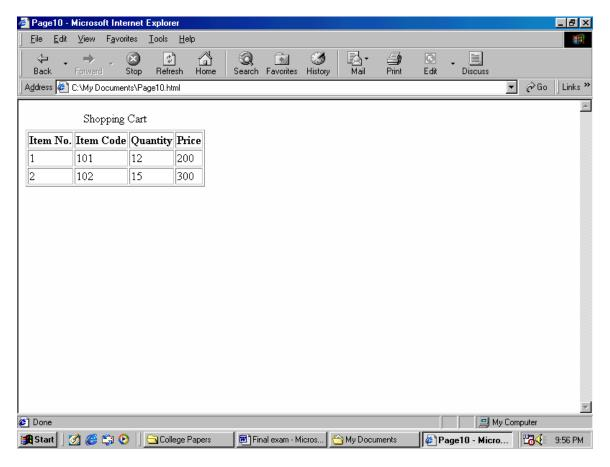
Use relevant font size,

Create a hyper link on the word Shopping Cart after the text,

The Phrase"Shopping at your finger tips" must Scroll on the screen from right to left, Save it in your folder.



Generate the following table in the hyper linked page. Save it in your folder



Insert any picture in this page.

Set-5 Roll No.....

FINAL EXAMINATION 2006-2007 BCH II Year Paper- 14(a)

PART C - Designing Web Page using a Tool

Time: 30 Minutes Max. 10 Marks:

Attempt the following question.

Generate a Web Page with the following requirements:-

Title: - write your Roll No. and Name

Use H1-H6 Tag for the word E-commerce at the top of the web page and center align it,

Use Font face as Comic Sans MS and Font color as RED,

Use Background color as Yellow,

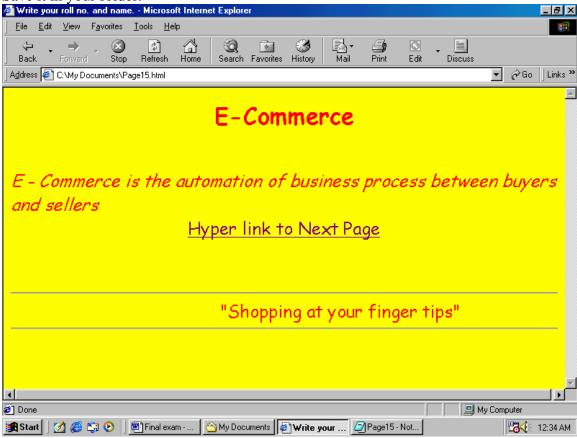
Write the definition of E-commerce in Italics,

Use relevant font size.

Create a hyper link on the word Next Page,

The Phrase "Shopping at your finger tips" must Scroll on the screen from right to left, Use Horizontal Rule

Save it in your folder.



In the hyper linked page,

Use H1-H6 Tag for the word Advantages of E-commerce at the top of the web page and center align it,

Use Font face as Comic Sans MS and Font color as BLUE,

Use Background color as Pink,

Write advantages in an ordered form,

Use relevant font size,

The Phrase"Shopping at your finger tips" must Scroll on the screen from right to left,

Save it in your folder.



Insert any picture in this page.

Set-6 Roll No.....

FINAL EXAMINATION 2006-2007 BCH II Year Paper- 14(a)

PART C - Designing Web Page using a Tool

Time: 30 Minutes Max. 10 Marks:

Attempt the following question.

Generate a Web Page with the following requirements:-

Title: - write your Roll No. and Name

Use H1-H6 Tag for the word E-commerce at the top of the web page and center align it,

Use Font face as Arial and Font color as PURPLE,

Use Background color as Pink,

Write the definition of E-commerce in Italics,

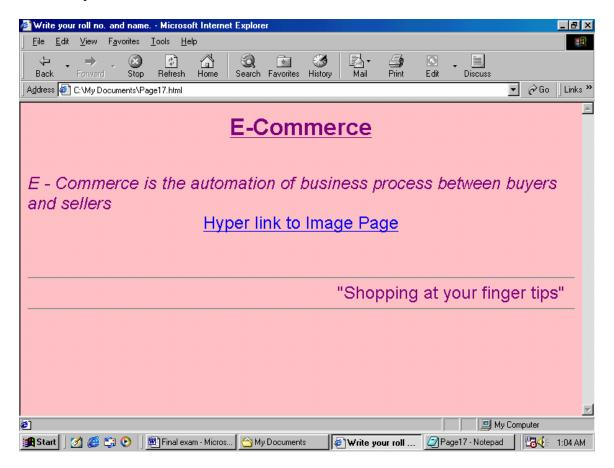
Use relevant font size,

Create a hyper link on the word Image Page,

The Phrase "Shopping at your finger tips" must Scroll on the screen from right to left,

Use Horizontal Rule

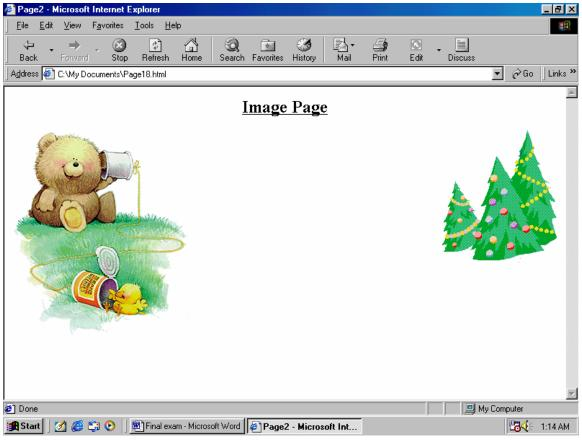
Save it in your folder.



In the hyperlinked page,

Insert two different images of your choice, in front of each other.

Save it.



Set-7 Roll No.....

FINAL EXAMINATION 2006-2007 BCH II Year Paper- 14(a)

PART C - Designing Web Page using a Tool

Time: 30 Minutes Max. 10 Marks:

Attempt the following question.

Generate a Web Page with the following requirements:-

Title: - write your Roll No. and Name

Use H1-H6 Tag for the word E-commerce at the top of the web page and center align it,

Use Font face as Comic Sans MS and Font color as RED,

Use Background color as Yellow,

Write the definition of E-commerce in Italics,

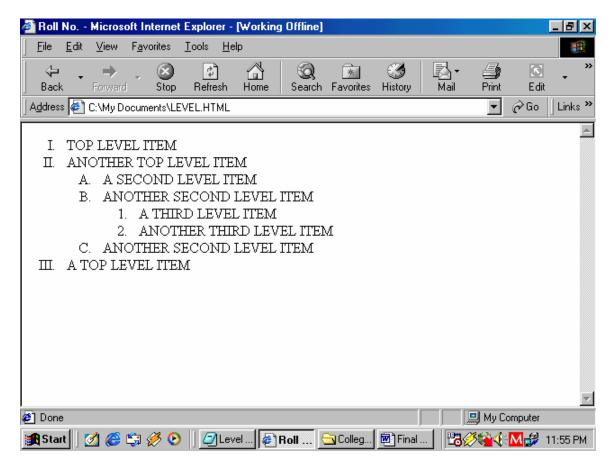
Use relevant font size,

Insert a picture of your choice,

The Phrase"Shopping at your finger tips" must Scroll on the screen from right to left, Save it in your folder.

Create a hyper link on any word to move to another page given in the question paper

Hyper linked page



Set-8 Roll No.....

FINAL EXAMINATION 2006-2007 BCH II Year Paper- 14(a)

PART C - Designing Web Page using a Tool

Time: 30 Minutes Max. 10 Marks:

Attempt the following question.

Generate a Web Page with the following requirements:-

Title: - write your Roll No. and Name

Use H1-H6 Tag for the word E-commerce at the top of the web page and center align it,

Use Font face as Arial Black and Font color as BLUE,

Use Background color as PINK,

Write the definition of E-commerce in Italics,

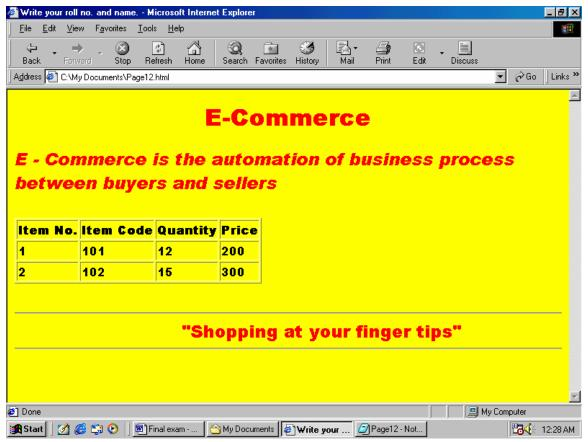
Use relevant font size,

Draw the Table given below,

The Phrase"Shopping at your finger tips" must Scroll on the screen from right to left,

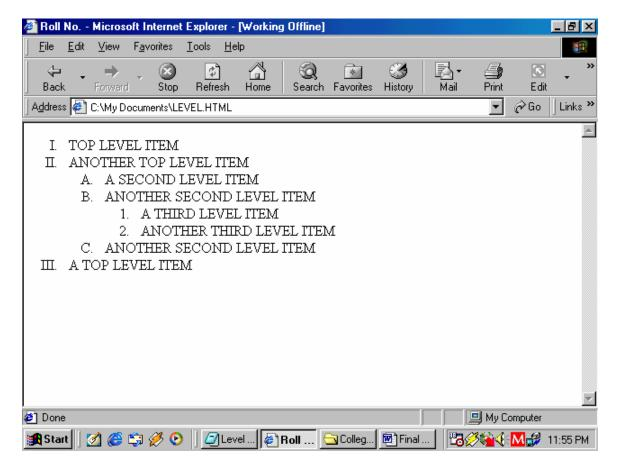
Use Horizontal Rule

Save it in your folder.



Create a hyper link on any word to move to another page given in the question paper.

Hyper linked page



Set-9 Roll No.....

FINAL EXAMINATION 2006-2007 BCH II Year Paper- 14(a)

PART C – Designing Web Page using a Tool

Time: 30 Minutes Max. 10 Marks:

Attempt the following question.

Generate a Web Page with the following requirements:-

Title: - write your Roll No. and Name

Use H1-H6 Tag for the word Advantages of E-commerce at the top of the web page and center align it,

Use Font face as Comic Sans MS and Font color as BLUE,

Use Background color as Pink,

Write advantages in an ordered form,

Use relevant font size,

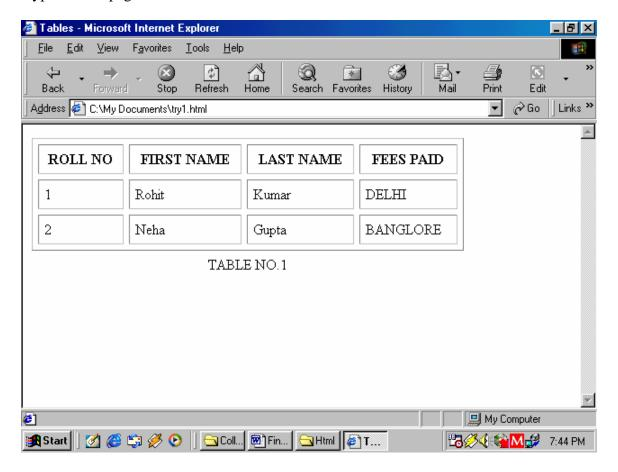
Insert an image of your choice,

The Phrase "Shopping at your finger tips" must Scroll on the screen from right to left, Save it in your folder.



Create a hyper link on any word to move to the next page given in the question paper.

Hyper linked page



Set-10 Roll No......

FINAL EXAMINATION 2006-2007 BCH II Year Paper- 14(a)

PART C - Designing Web Page using a Tool

Time: 30 Minutes Max. 10 Marks:

Attempt the following question.

Generate a Web Page with the following requirements:-

Title: - write your Roll No. and Name

Use Horizontal Rule

Use H1-H6 Tag for the word E-commerce at the top of the web page and center align it,

Use Font face as New Times Roman and Font color as BLUE,

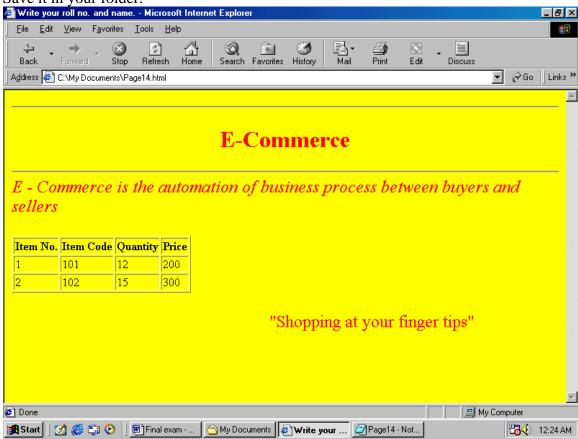
Use Background color as Yellow,

Write the definition of E-commerce in Italics,

Use relevant font size.

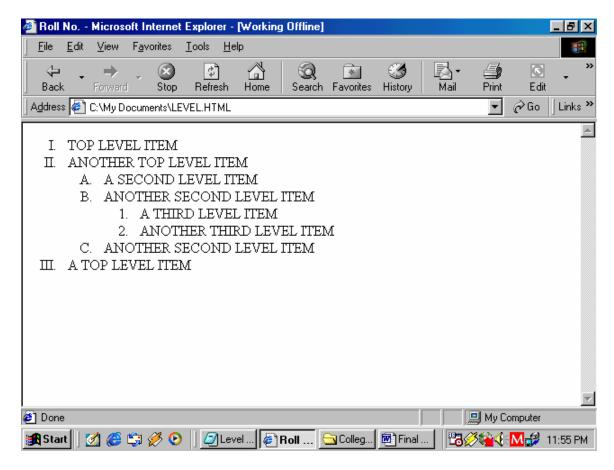
Draw the Table given below,

The Phrase"Shopping at your finger tips" must Scroll on the screen from right to left, Save it in your folder.



Create a hyper link on any word to move to another page given in the question paper.

Hyper linked page



Set-11 Roll No......

FINAL EXAMINATION 2006-2007 BCH II Year Paper- 14(a)

PART C - Designing Web Page using a Tool

Time: 30 Minutes Max. 10 Marks:

Attempt the following question.

Generate a Web Page with the following requirements:-

Title: - write your Roll No. and Name

Use H1-H6 Tag for the word E-commerce at the top of the web page and center align it,

Use Font face as Comic Sans MS and Font color as RED,

Use Background color as Yellow,


Write the definition of E-commerce in Italics,

Use relevant font size.

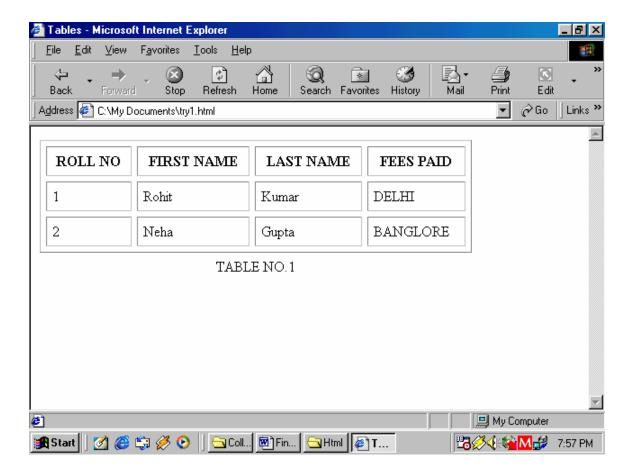
Create a hyper link on the word Next Page,

The Phrase "Shopping at your finger tips" must Scroll on the screen from right to left, Use Horizontal Rule

Save it in your folder.



Next Page



Insert any picture in this page.

Set-12 Roll No......

FINAL EXAMINATION 2006-2007 BCH II Year Paper- 14(a)

PART C - Designing Web Page using a Tool

Time: 30 Minutes Max. 10 Marks:

Attempt the following question.

Generate a Web Page with the following requirements:-

Title: - write your Roll No. and Name

Use H1-H6 Tag for the word E-commerce at the top of the web page and center align it,

Use Font face as Comic Sans MS and Font color as RED,

Use Background color as Yellow,

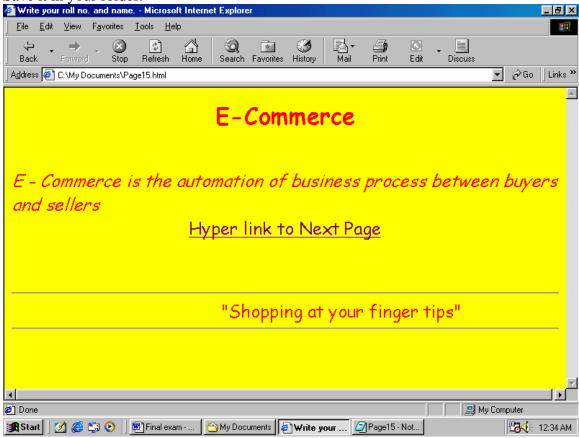
Write the definition of E-commerce in Italics,

Use relevant font size.

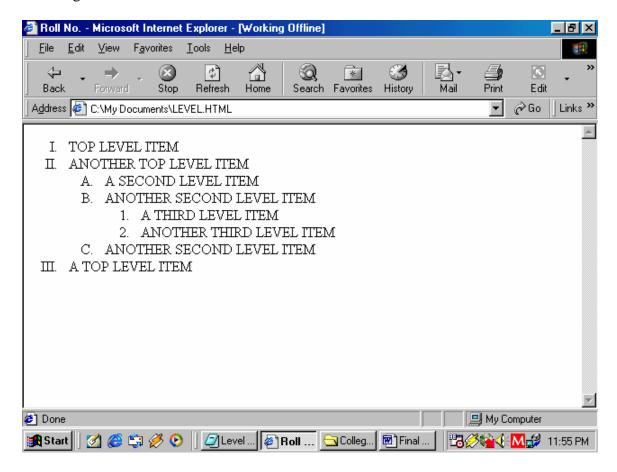
Create a hyper link on the word Next Page,

The Phrase "Shopping at your finger tips" must Scroll on the screen from right to left, Use Horizontal Rule

Save it in your folder.



Next Page



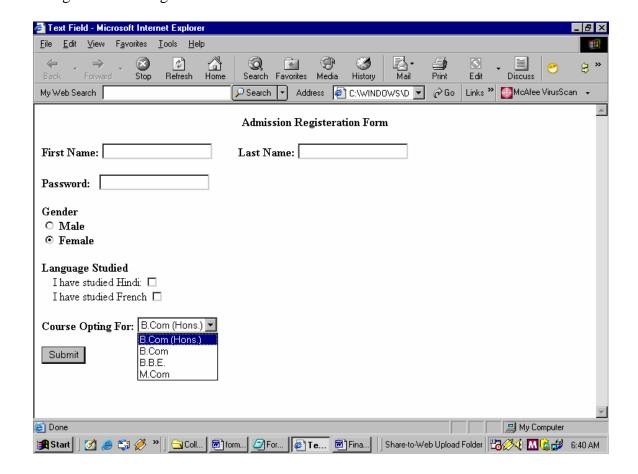
Set-13 Roll No......

FINAL EXAMINATION 2006-2007 BCH II Year Paper- 14(a)

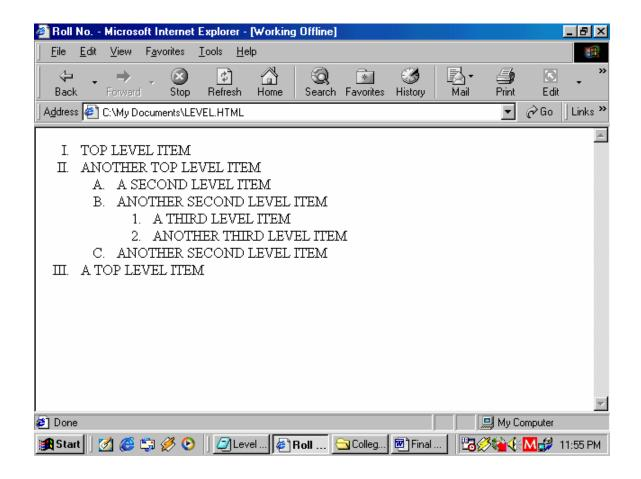
PART C - Designing Web Page using a Tool

Time: 30 Minutes Max. 10 Marks:

Attempt the following question. Design the following Form



Create a link to any point to move to the Next Page.



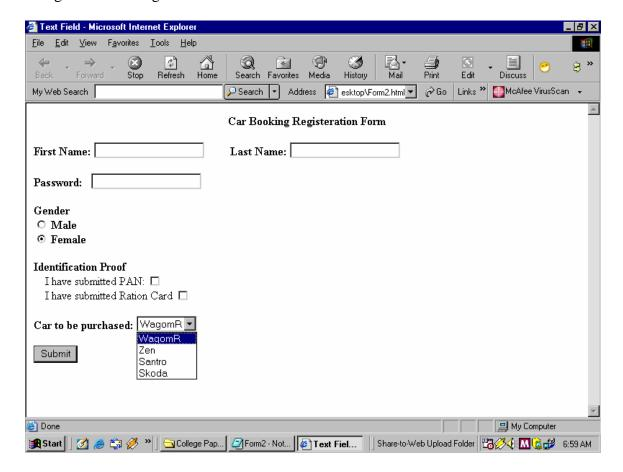
Set-14 Roll No......

FINAL EXAMINATION 2006-2007 BCH II Year Paper- 14(a)

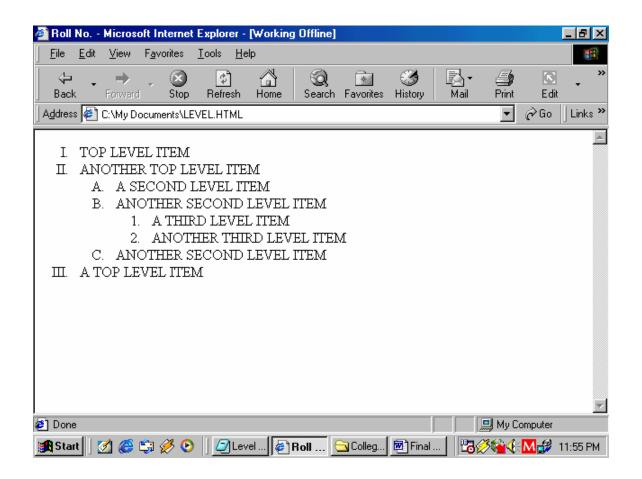
PART C - Designing Web Page using a Tool

Time: 30 Minutes Max. 10 Marks: Attempt the following question.

Design the following Form



Create a link to any point to move to the Next Page.



Set-15 Roll No......

FINAL EXAMINATION 2006-2007 BCH II Year Paper- 14(a)

PART C – Designing Web Page using a Tool

Time: 30 Minutes Max. 10 Marks:

Attempt the following question.

Generate a Web Page with the following requirements:-

Title: - write your Roll No. and Name

Use H1-H6 Tag for the word Advantages of E-commerce at the top of the web page and center align it,

Use Font face as Comic Sans MS and Font color as BLUE,

Use Background color as Pink,

Write advantages in an ordered form,

Use relevant font size.

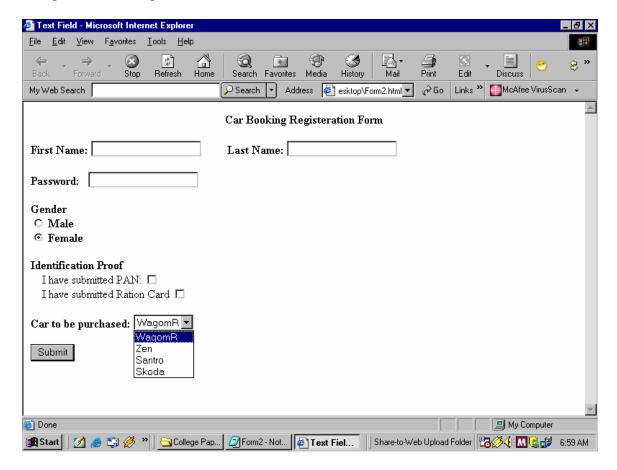
Insert an image of your choice,

The Phrase "Shopping at your finger tips" must Scroll on the screen from right to left, Save it in your folder.



Create a hyper link on any word to move to the Next Page given in the question paper.

Next Page Design the following Form



FINAL EXAMINATION 2006-2007 BCH II Year Paper- 14(a)

PART C - Designing Web Page using a Tool

Time: 30 Minutes Max. 10 Marks:

Attempt the following question.

Generate a Web Page with the following requirements:-

Title: - write your Roll No. and Name

Use Horizontal Rule

Use H1-H6 Tag for the word E-commerce at the top of the web page and center align it,

Use Font face as New Times Roman and Font color as BLUE,

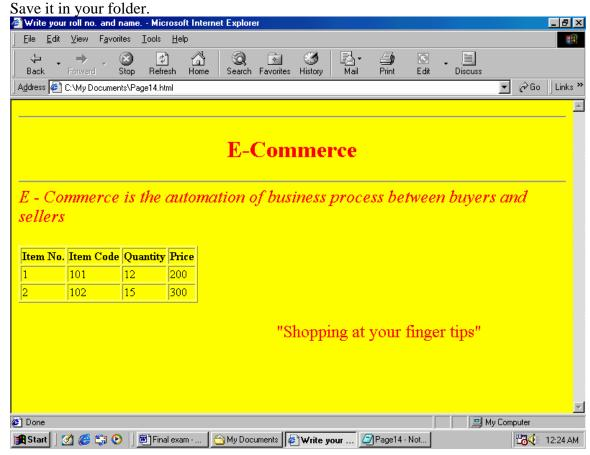
Use Background color as Yellow,

Write the definition of E-commerce in Italics,

Use relevant font size.

Draw the Table given below,

The Phrase "Shopping at your finger tips" must Scroll on the screen from right to left,



Create a hyper link on any word to move to Next Page given in the question paper.

Next Page Design the following Form

